# **faldes**







## InspirAIR® TOP 450 PREMIUM ERV NA

## P/N 699673

## 265 CFM





## **BLOWERS & MOTORS**

Two motorized fans (forward curved) Constant Airflow EC motors



### HUMIDITY SENSOR

Relative humidity sensor automatically adjusts ventilation when excessive levels are detected



### FROST PREVENTION/CONTROL

Standard: Automatic Fan Exhaust Cycles are controlled by a temperature sensor when the outside temperature drops below  $14^{\circ}F$  (- $10^{\circ}C$ ).

Optional: 6 inch, 1.5 kW duct electric heater (P/N 699851)

#### WARRANTY

Limited 2 years on the cores and all covered components.

## WALL CONTROLS

Low voltage dry contact (24VAC) for interlock with heating and cooling systems.



InspirAIR TOP control (standard) (P/N 699850) InspirAIR TOP CO<sub>2</sub> control (optional) (P/N 699674)

Type of Filters	Pollen >10 microns	Fine particles 10 microns	Fine particles 2.5 microns	Bacteria 1 micron	Volatile organic compounds
Examples of pollutants	Airbone pollution: soil, sand, ash	Pollen, grass	Urban pollution, mold, smoke, aerosol	Bacteria, dust	Odours, virus
MERV 8	х	-	-	-	-
MERV 10	х	х	-	-	-
MERV 13	х	х	х	х	-
MERV 15	х	х	х	х	-
MERV 13 with active charcoal	х	х	х	х	х

Filtration levels expressed as per ISO 16980. \*Filters MERV 8 and MERV 10 are sold together in a kit (1 unit of each).



## CASING (Standard)

Material: pre painted sheet metal Drain connections: optional Duct connections: 6" Insulation: Expanded Polyporopylene EPP Length: 22" (560 mm) Height: 42-5/6" (251 mm) Width: 22" (560 mm) Weight: 90 lb (41 kg)

## **MOUNTING** (Standard)

Installation brackets and screws included Floor support optional



## ELECTRICAL & CONTROLS (Standard)

230 V, 50/60 Hz, MCA 4 A, MOP 15 A, Max watt 350 W

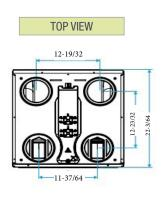


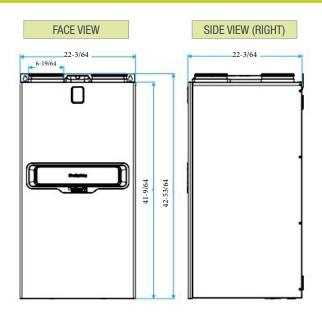
## FILTERS

(Standard) Quantity: 1 exhaust (MERV 8 standard), 1 supply (MERV 10 standard) (P/N 699678)\* Optional filter types: MERV 13 (P/N 699675), MERV 15 (P/N 699676) and MERV 13 with active charcoal (P/N 699677)

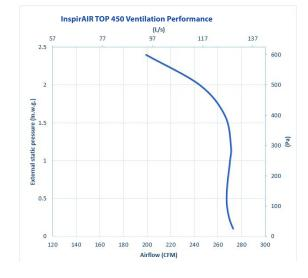
## **faides** DIMENSIONS (INCHES)

#### Page 2 | InspirAIR TOP 450





## **InspirAIR TOP 450: PERFORMANCE**



Thermal Performance – InspirAIR TOP 450								
Supply Tem- perature Net Airflow		rflow	Power Consu- med	Sensible Recovery	Adjusted Sensible	Latent Recovery/	Total Recovery	
°F	°C	CFM	L/s	(W)	Efficiency	Recovery Efficiency	Moisture Transfer	Efficiency
Heating								
32	0	66	31	18	80%	81%	73%	
32	0	127	60	38	77%	79%	66%	
32	0	174	82	82	73%	76%	62%	
Cooling								
95	35	65	31	18			89%	84%
95	35	126	59	42			81%	77%
95	35	175	82	92			71%	71%

Project:	Architect:	
Location:	Engineer:	
Model #:	Contractor:	
Quantity:	Comments:	
Submitted By:		
Date:		

For more information, contact your Aldes sales advisor, visit aldes-na.com, call 1.800.255.7749, or find us on

©2024 American ALDES Ventilation Corporation and ALDES Canada. All Rights Reserved. Reproduction or distribution, in whole or in part, of this document, in any form or by any means, without the express written consent of American ALDES Ventilation

Corporation and/or ALDES Canada, is strictly prohibited. The information contained within this document is subject to change without prior written notice.

Tube