Faldes











PLATE EXCHANGER

ERV counter-flow core

CASING (Standard)

Material: pre painted sheet metal Drain connections: optional

Duct connections: 6"

Insulation: Expanded Polyporopylene EPP

Length: 22" (560 mm) Height: 42-5/6" (251 mm) Width: 22" (560 mm) Weight: 90 lb (41 kg)



MOUNTING (Standard)

Installation brackets and screws included Floor support optional



ELECTRICAL & CONTROLS (Standard)

230 V, 50/60 Hz, MCA 4 A, MOP 15 A, Max watt 350 W



FILTERS

(Standard)

Quantity: 1 exhaust (MERV 8 standard), 1 supply (MERV 10 standard) (P/N 699678)*

Optional filter types: MERV 13 (P/N 699675), MERV 15 (P/N 699676) and MERV 13 with active charcoal (P/N 699677)

InspirAIR® TOP 450 PREMIUM ERV NA

P/N 699673

265 CFM









UNIT

CORE



BLOWERS & MOTORS

Two motorized fans (forward curved)
Constant Airflow EC motors



HUMIDITY SENSOR

Relative humidity sensor automatically adjusts ventilation when excessive levels are detected



FROST PREVENTION/CONTROL

Standard: Automatic Fan Exhaust Cycles are controlled by a temperature sensor when the outside temperature drops below $14^{\circ}F$ (- $10^{\circ}C$).

Optional: 6 inch, 1.5 kW duct electric heater (P/N 699851)

WARRANTY

Limited 2 years on the cores and all covered components.

WALL CONTROLS

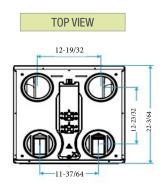
Low voltage dry contact (24VAC) for interlock with heating and cooling systems.

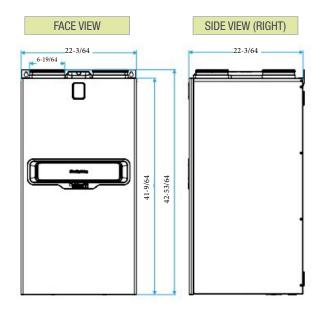


InspirAIR TOP control (standard) (P/N 699850) InspirAIR TOP CO₂ control (optional) (P/N 699674)

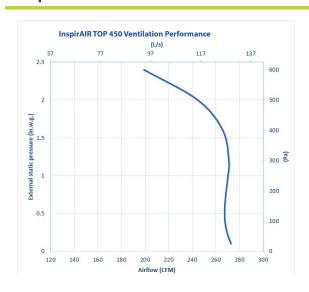
Type of Filters	Pollen >10 microns	Fine particles 10 microns	Fine particles 2.5 microns	Bacteria 1 micron	Volatile organic compounds
Examples of pollutants	Airbone pollution: soil, sand, ash	Pollen, grass	Urban pollution, mold, smoke, aerosol	Bacteria, dust	Odours, virus
MERV 8	х	-	-	-	-
MERV 10	х	х	-	-	-
MERV 13	х	х	х	х	-
MERV 15	х	х	х	х	-
MERV 13 with active charcoal	х	х	х	х	х

Page 2 | InspirAIR TOP 450





InspirAIR TOP 450: PERFORMANCE



Thermal Performance – InspirAIR TOP 450								
Supply		Net Airflow		Power Consu- med	Sensible Recovery	Adjusted Sensible	Latent Recovery/	Total Recovery
°F	°C	CFM	L/s	(w)	Efficiency	Recovery Efficiency	Moisture Transfer	Efficiency
Heatin	Heating							
32	0	66	31	18	80%	81%	73%	
32	0	127	60	38	77%	79%	66%	
32	0	174	82	82	73%	76%	62%	
Cooling								
95	35	65	31	18			89%	84%
95	35	126	59	42			81%	77%
95	35	175	82	92			75%	71%

Project:	Architect:
Location:	Engineer:
Model #:	Contractor:
Quantity:	Comments:
Submitted By:	
Date:	





